FJORD - URINE HPV RAPID ANTIGEN TEST

World's first <u>Urine</u> HPV Rapid Antigen Test for the screening of Cervical Cancer Risk, providing real-time test result in 15-30 minutes.



Urine tests for HPV, accessible screening for all could just be the key to preventing cervical cancer

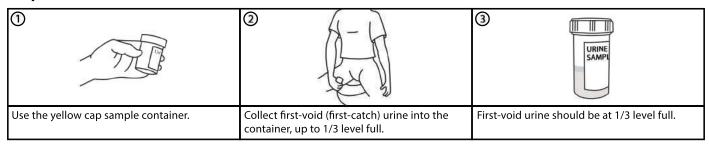
- Utilizing the patented SEDIPREP® Sample Preparation Technology in the pre-concentration of HPV viral load of collected first-void urine sample of up to > 40x, transforming it into its final HPV viral load concentration that is now suitable for lateral flow assays.
- Ease of urine sample collection for women, and men.
- Self-administered, no embarrassment, no pelvic examination.
- Non-invasive, no discomfort and pain-free.
- Diagnostic accuracy
 Urine HPV16,18 Ag-RDT vs Cervical HPV PCR Sensitivity: 82%; Specificity: 89%
 Urine HPV6,11,16,18,31,33,45,52,58 Ag-RDT vs Cervical HPV PCR Sensitivity: 84%; Specificity: 91%



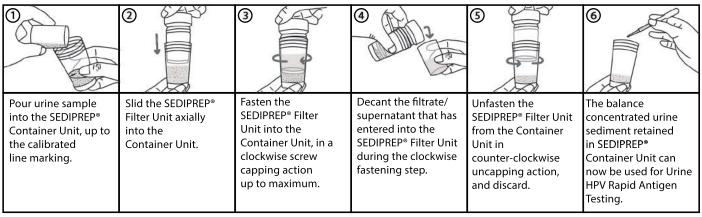


REFERENCE GUIDE FOR PROCESSING THE URINE HPV RAPID ANTIGEN TEST

Step 1: Self-collection of First-Void Urine

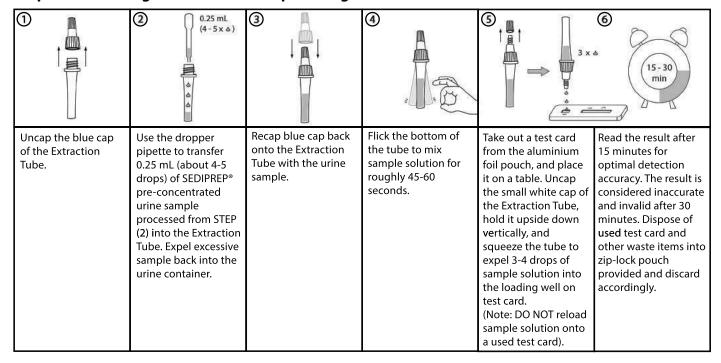


Step 2 : Pre-concentration of initial collected urine HPV viral load to > 40x, into final HPV viral load concentration suitable for the Urine HPV Rapid Antigen Test



Repeat the process 3-5 of above flowchart, if balance concentrated urine sediment volume retained is >0.5 ml, or if unsure of volume balance as seen by the naked eye for the sample.

Step 3: Processing the Urine HPV Rapid Antigen Test



INTERPRETATION OF RESULTS

Positive (+): Two bands appear at both of T and C line in 15 to 30 minutes.

Negative (-): A band appears at C line while no band appears at T line in 15 to 30 minutes after sample loading.

Invalid: As long as no band appears at C line, it indicates that the test result is invalid, and should retest the sample with another test card.

